

Customizable Steel Light Duty Storage Boltsless Rack Shelving Systems for Warehousing

Basic Information





Product Specification

- Model NO .:
- Material:
- Structure:
- Type:
- Mobility:
- Height:
- Weight:
- Closed:
- Development:
- Serviceability:
- Color:
- . Lead Time:
- Raw Material:
- Surface Treatment:

0-5m 150kg Open

Steel

Rack

QF-Light Duty Rack

Pallet Racking

Adjustable

- Conventional
- Common Use
- Customized

Q235

Safe

- 25 Days
- - Powder Coating
- Transport Package:



More Images





Product Description



Light duty rack refers to a type of storage rack system that is designed to hold lighter weight loads compared to heavier duty industrial racking, which is easy to disassemble, easy to adjust, can be flexibly assembled, and highly adaptable. They can increase or decrease the number of layers according to the placement requirements of items to achieve the best storage effect.

Product Name	Standard 5 Layers, Slotted Angle Shelving storage for home, office, and warehouse
Number of Layer	2 - 7 layers, can be combined freely
Loading Weight	Holding weight UDL 50KG - 150KG/layer
Application	Home, Office, Warehouse
Charactoristic	Environmental powder-coated and Anti-corrosion

Intended for **storing lighter items** like boxes, cartons, small parts, files, etc. - not heavy palletized goods. Typically has lower weight capacity per shelf level, often in the range of **100-500 lbs per shelf**. Shelf depths are usually shallower, around **12-18 inches deep**. Shelves are often **adjustable** to accommodate different product sizes. Commonly used in **retail stockrooms, offices, garages, warehouses for lighter storage needs**. More **affordable and easier to install** than heavy duty industrial pallet racks.

Provides good visibility and accessibility to stored items on the shelves.

Suited for manual handling rather than powered equipment like forklifts.

Detailed Photos

Product color (customizable)



Dimensions

L60*W30*H60/80/120/150/180CM	L60*W40*H60/80/120/150/180CM
L70*W30*H60/80/120/150/180CM	L70*W40*H60/80/120/150/180CM
L80*W30*H60/80/120/150/180CM	L80*W40*H60/80/120/150/180CM
L90*W30*H60/80/120/150/180CM	L90*W40*H60/80/120/150/180CM

L100*W30*H60/80/120/150/180CML100*W40*H60/80/120/150/180CM L120*W30*H60/80/120/150/180CML120*W40*H60/80/120/150/180CM



Details




Stand Details

The Light Duty Shelving has adjustment holes on both sides, so the height can be adjusted freely according to needs.

Decking Details

There are multiple reinforcing ribs on the back of the SHELVING DECKING





Triangle Screw

Quality hardware accessories Made of high-quality hardware screws Tightly connected Strong and stable Waterproof and rust-proof

Feet Covers

The installation accessory foot covers are made of highquality plastic to effectively protect the floor and increase stability.



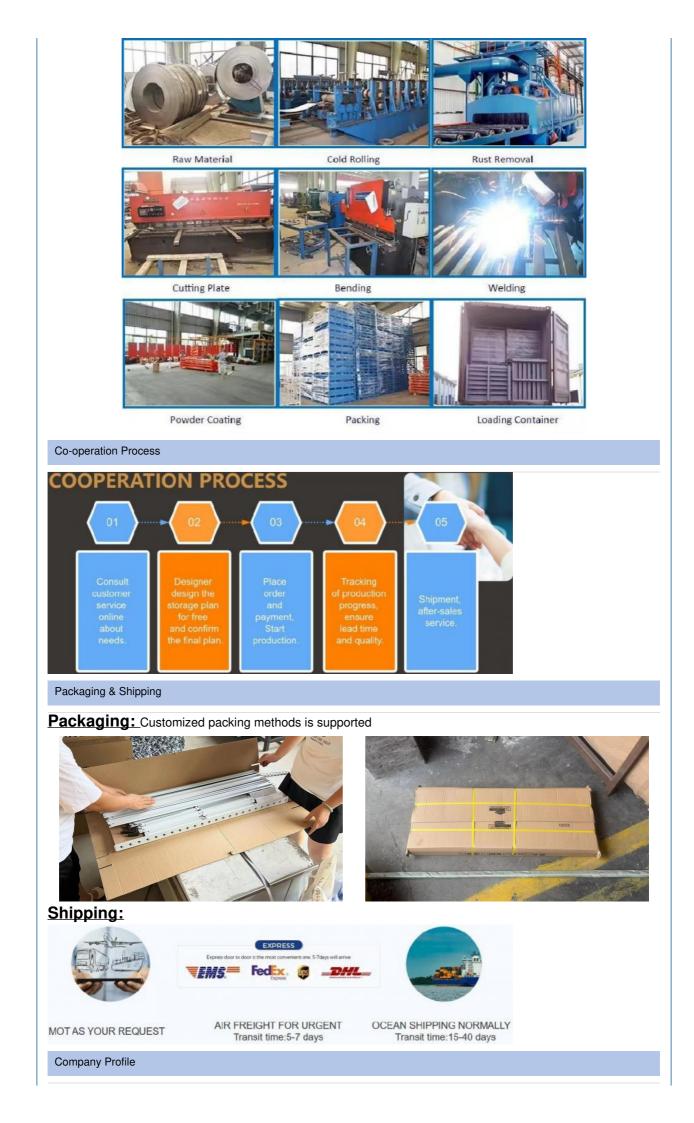
Real Case Dispaly

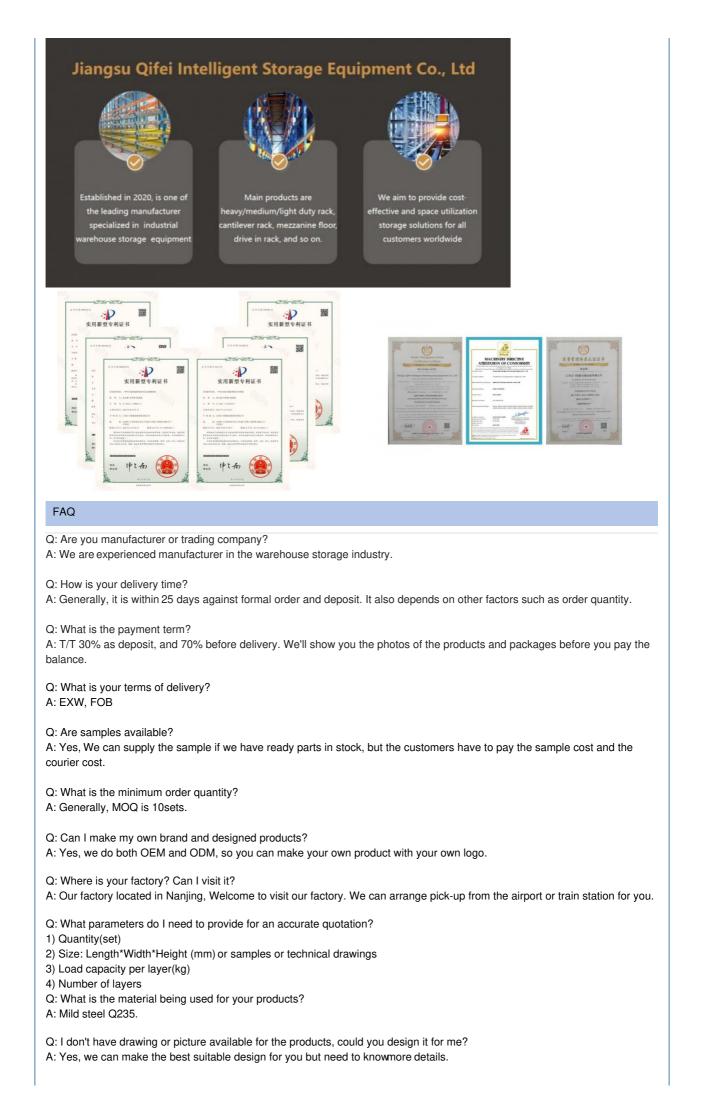






Produce Process





Q: Do I get any guarantee from your company? A: 3~10 years warranty

- Q: How do you make our business long-term and good relationship?A: Quality makes trust and reputation, plus competitive price to ensure our customers benefit ;

Hot Sales



Add: #739 Dixiu Road Jiangning District Nanjing China